
# **OpenERP INTERACTIVE PARTNER AGING MODULE ♦**

#### Manual for Version 1.7 BETA

The partner\_aging module is an addon module for OpenERP 7.0, the well-known integrated enterprise resource planning (ERP) software that is developed by OpenERP s.a.



#### Please note:

This module is currently in beta. It has been tested internally and with a few customers, but is being released in order to get community feedback.

We DO NOT recommend installing this module in a production environment.

#### To send your feedback to the developers of this module:

If you have a current support contract with Ursa, contact us using one of the standard methods available:

http://www.ursainfosystems.com/helpdesk.html

If you do not have a current Support contract with Ursa, please use Launchpad to send messages to the development team:

https://answers.launchpad.net/openerp-shared/+addquestion

Remember to indicate which module your question relates to.

# To report bugs you encounter with this module:

If you have a current support contract with Ursa, contact us using one of the standard methods available:

http://www.ursainfosystems.com/helpdesk.html

If you do not have a current Support contract with Ursa, please use Launchpad to send bug reports to the development team.

https://bugs.launchpad.net/openerp-shared/+filebug

Remember to indicate which module your question relates to.

Limited development resources are available to address bugs from users who do not have a current support contract with Ursa Information Systems. While we read every bug report submitted, we may not be able to personally respond to or address your bug report.

# OpenERP INTERACTIVE PARTNER AGING MODULE ♦ 2/13

# **CONTENTS**

| 1. License                             | 3  |
|--|----|
|  |    |
| 2. Introduction                        | 4  |
|  |    |
| 3. User Experience Changes             | 5  |
| 4. User Interface Changes              | 5  |
|  |    |
| 5. Version Information                 | 6  |
|  |    |
| 6. Hosted Location                     | 6  |
|  |    |
| 7. OpenERP Server Installation         | 6  |
|  |    |
| 8. OpenERP User Interface Installation | 7  |
| 9. Configuration                       | 8  |
|  |    |
| 10. Example Workflow                   | 8  |
|  |    |
| 11. Support and Feedback               | 9  |
|  |    |
| 12. Reporting Bugs                     | 9  |
|  |    |
| 13. About Ursa Information Systems     | 10 |

Online version of this document is at not available at beta

Last updated: April 29th, 2013

# OpenERP INTERACTIVE PARTNER AGING MODULE ♦ 3/13

#### 1. License

Copyright (C) Ursa Information Systems – <u>www.ursainfosystems.com</u>

Copyright (C) Tiny SPRL - tiny.be

Copyright (C) Vauxoo - www.vauxoo.com

This program is free software: you can redistribute it and/or modify it under the terms of the GNU Affero General Public License as published by the Free Software Foundation, either version 3 of the License, or (at your option) any later version.

This program is distributed in the hope that it will be useful, but WITHOUT ANY WARRANTY; without even the implied warranty of MERCHANTABILITY or FITNESS FOR A PARTICULAR PURPOSE. See the GNU Affero General Public License for more details.

IN NO EVENT UNLESS REQUIRED BY APPLICABLE LAW OR AGREED TO IN WRITING WILL ANY COPYRIGHT HOLDER, OR ANY OTHER PARTY WHO MODIFIES AND/OR CONVEYS THE PROGRAM AS PERMITTED ABOVE, BE LIABLE TO YOU FOR DAMAGES, INCLUDING ANY GENERAL, SPECIAL, INCIDENTAL OR CONSEQUENTIAL DAMAGES ARISING OUT OF THE USE OR INABILITY TO USE THE PROGRAM (INCLUDING BUT NOT LIMITED TO LOSS OF DATA OR DATA BEING RENDERED INACCURATE OR LOSSES SUSTAINED BY YOU OR THIRD PARTIES OR A FAILURE OF THE PROGRAM TO OPERATE WITH ANY OTHER PROGRAMS), EVEN IF SUCH HOLDER OR OTHER PARTY HAS BEEN ADVISED OF THE POSSIBILITY OF SUCH DAMAGES.

You may not impose any further restrictions on the exercise of the rights granted or affirmed under this License. For example, you may not impose a license fee, royalty, or other charge for exercise of rights granted under this License, and you may not initiate litigation (including a cross-claim or counterclaim in a lawsuit) alleging that any patent claim is infringed by making, using, selling, offering for sale, or importing the Program or any portion of it.

You are not required to accept this License in order to receive or run a copy of the Program. Ancillary propagation of a covered work occurring solely as a consequence of using peer-to-peer transmission to receive a copy likewise does not require acceptance. However, nothing other than this License grants you permission to propagate or modify any covered work. These actions infringe copyright if you do not accept this License. Therefore, by modifying or propagating a covered work, you indicate your acceptance of this License to do so.

You should have received a copy of the GNU Affero General Public License along with this program. If not, see <a href="http://www.gnu.org/licenses/">http://www.gnu.org/licenses/</a>

# OpenERP INTERACTIVE PARTNER AGING MODULE ♦ 4/13

### 2. Introduction

This module provides two new views to handle AR and AP followup.

Invoices that have not yet been fully reconciled are listed in a standard searchable and filterable view. The invoice can be opened from this view. Current balances are shown, together with any aged balances. Only overdue invoices can be shown if required.

In the event of Customer or Supplier enquiries, it may save time to have all invoices available in a single place. If an Invoice has been incorrectly coded to a different partner, it may be faster to have all invoices available to refer to. If the payment of one Invoice depends on the information on other open invoices, it may be faster to have all invoices available to refer to before making a payment.

# OpenERP INTERACTIVE PARTNER AGING MODULE ♦ 5/13

#### 3. User Experience Changes

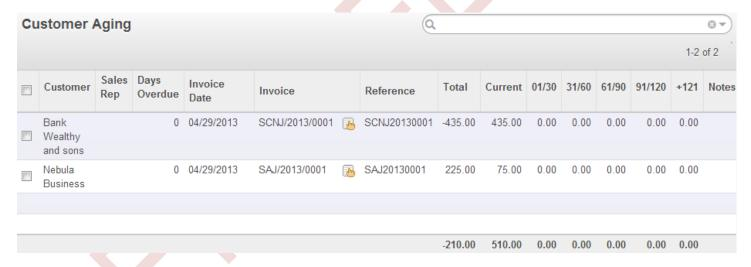
This module streamlines the user experience for reviewing open invoices related to a partner or partners.

Instead of static PDF reports, users can use the standard List View filtering and search functionality to narrow their search.


### 4. User Interface Changes

Customer Aging / Supplier Aging

New views are added to the Customers and Suppliers menus that are accessible from the main Accounting Menu.



The view is pre-filtered by either Customer or Supplier and has the expected set of Filters and Group By... options.



In addition, Partner; Reference; and Invoice in the view are searchable by default.

### OpenERP INTERACTIVE PARTNER AGING MODULE ♦ 6/10

#### 5. Version Information

This version was written and tested for OpenERP 7.0 and works equally well on Windows and Linux distributions – as it has no platform specific code.

This version was released on May 3<sup>rd</sup>, 2013.

#### 6. Hosted Location

The source code is available at:

http://bazaar.launchpad.net/~rcarnes/openerp-shared/7.0/files/head:/beta/partner\_aging

#### 7. OpenERP Server Installation

This module installs as a standard OpenERP module.

The module needs to physically reside on your OpenERP server. This means the files need to be copied to a drive that the server uses to store OpenERP modules (also called addons).

There are several methods to copy the source for this module to your OpenERP server. The entire openerp-shared collection can be branched or checked out, or you can download the ZIP file for just this module (not available at beta):

This task may need to be performed by your System Administrator. Be sure to check that the permissions on the module folder and the files within it are set so that the server can read everything properly.

For more information on installing modules or using Launchpad to checkout or branch a collection of modules, refer to the following links:

http://help.openerp.com https://help.launchpad.net/

# OpenERP INTERACTIVE PARTNER AGING MODULE ♦ 7/10

### 8. OpenERP UI Installation

Once your OpenERP server has the module and can access it, you need to install it via the User Interface. The following instructions assume the use of the Web Client.

A: Get OpenERP to recognize the new module, by navigating the menu sequence Settings → Modules → Update Module List.

B: Navigate the menu sequence Settings > Modules > Installed Modules.

C: Clear the search filter by clicking the X next to the word Installed.



D: Enter and search for the term *partner\_aging* in the search box to locate the module.



E: Locate the module and click the Install button.



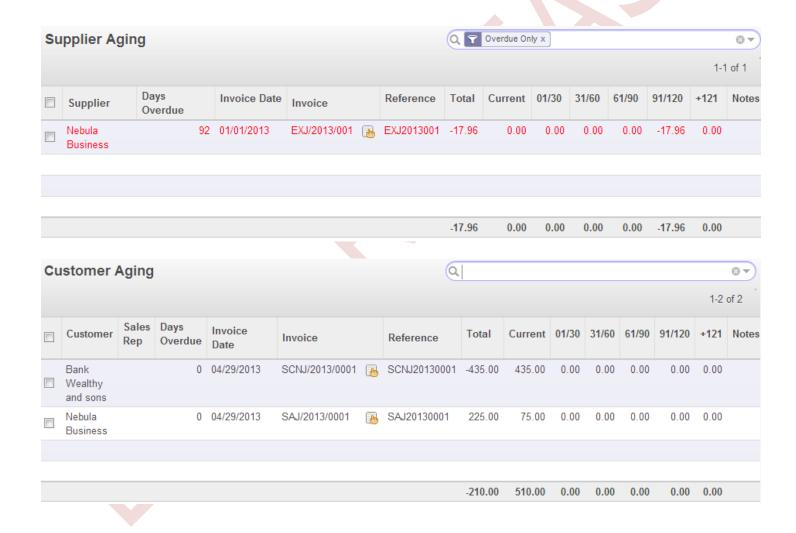
# OpenERP INTERACTIVE PARTNER AGING MODULE ♦ 8/10

# 9. Configuration

No special configuration is needed for this module.

#### 10. Screenshot

Using the demo/sample data with OpenERP, and a few modifications, you can get an idea of how these views work:



### OpenERP INTERACTIVE PARTNER AGING MODULE ♦ 9/10

#### 11. Support and Feedback

If you have a current support contract with Ursa, contact us using one of the standard methods available:

http://www.ursainfosystems.com/helpdesk.html

If you do not have a current Support contract with Ursa, please use Launchpad to send messages to the development team:

https://answers.launchpad.net/openerp-shared/+addquestion

Remember to indicate which module your question relates to.

Limited support resources are available to users who do not have a current support contract with Ursa Information Systems. While we read every question submitted, we may not be able to personally respond or to support you.

### 12. Reporting Bugs

If you have a current support contract with Ursa, contact us using one of the standard methods available:

http://www.ursainfosystems.com/helpdesk.html

If you do not have a current Support contract with Ursa, please use Launchpad to send bug reports to the development team.

https://bugs.launchpad.net/openerp-shared/+filebug

Remember to indicate which module your question relates to.

Limited development resources are available to address bugs from users who do not have a current support contract with Ursa Information Systems. While we read every bug report submitted, we may not be able to personally respond to or address your bug report.

### OpenERP INTERACTIVE PARTNER AGING MODULE ♦ 10/10

#### 13. About Ursa Information Systems

Ursa Information Systems is an OpenERP Gold Partner in the United States.

We use our extensive experience to bring you high-level consulting services and a personalized implementation of OpenERP to optimize and automate your current operations.

Using the science of Operations Research, we bring a structured approach to help you model and implement new business processes, allowing for continued growth and success.

Using OpenERP, we implement an intuitive and powerful system that helps automate information sharing between business units, reducing redundancy and increasing efficiency. We have created a tradition of successful implementations of OpenERP and would value the opportunity to help make you more successful.

Find us on the web at <a href="http://www.ursainfosystems.com">http://www.ursainfosystems.com</a>